

How to Import Contact Records into IQ

Market: Federal/State/Local, House, Senate

Module: Contacts

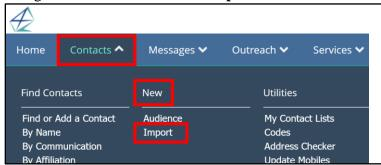
Purpose: This guide provides instruction on how to import a list of contacts into IQ. It is highly recommended to

contact and collaborate with your Office IQ Consultant to conduct this process.

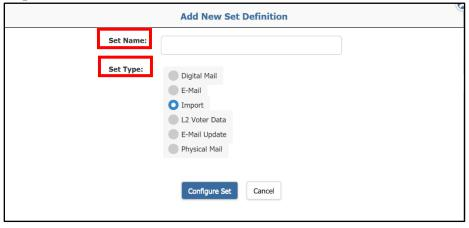
Key Benefits

IQ provides the capability to import large sets of contacts (e.g. press contacts, agency contacts, etc.) to avoid the need of adding individual records. Thus, this is a time-saving technique.

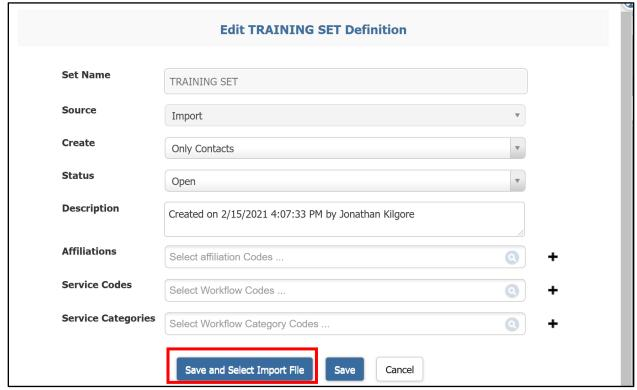
1. Navigate to Contacts > New > Import.



2. In IQ, a **Set** refers to a set of records that are imported into IQ. Type the name of your set and select **Import**.



3. Complete the fields. Select Save and Select Import File.



4. Select Choose File.



5. This step will vary depending on the location of the records. Once selected, click Open.